SEL-2664

Field Ground Module

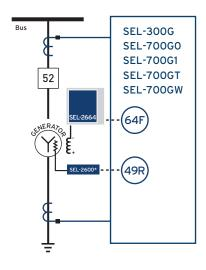


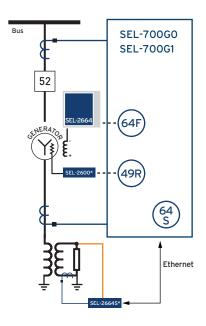
Minimize generator damage with field ground monitoring

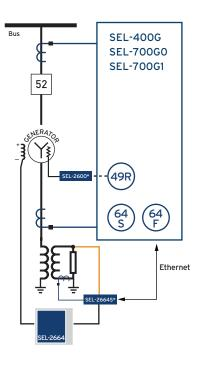
- Continuously measures field winding insulation resistance and transmits data to protective relays for action.
- Helps detect faults when a generator is energized or de-energized.
- Allows integration of field resistance measurements into a plant data historian.
- Easily integrates with SEL generator relays to protect critical generator components.



Functional Overviews







The SEL-2664 Field Ground Module can be directly connected to the SEL-300G Generator Relay and versions of the SEL-700G Generator Protection Relay (i.e., SEL-700G0, SEL-700G1, SEL-700GT, and SEL-700GW) via a fiber-optic serial connection. When used with the SEL-400G Advanced Generator Protection System, the SEL-2664 must be connected to the SEL-2664S Stator Ground Protection Relay via a fiber-optic serial cable. The SEL-2664S is then connected to the SEL-400G via Ethernet. Optionally, the SEL-2664 may be connected to the SEL-2664S first and then to the SEL-700G0 or SEL-700G1 in the same method described for the SEL-400G.

ANSI NUMBERS/ACRONYMS AND FUNCTIONS 49R Thermal Overload (Resistance Temperature Detector [RTD]) 64F Field Ground 64S Stator Ground (Harmonic Injection)

*Optional feature



Key Features

Continuous Monitoring

The SEL-2664 calculates field winding insulation resistance in the rotor of a synchronous generator and transmits the values to a relay that has field ground protection element (64F) alarm and/or trip functions. The relay can then prevent severe damage to machines from excessive vibration or rotor steel and/or copper melting. The SEL-2664 can help detect faults when the generator is in an energized or de-energized state. Measurements are possible before the generator even starts rotating, allowing you to also protect your generator from excessive starting stress.

Plug-In Compatibility for Generator Protection

The SEL-2664 easily integrates with the SEL-300G and SEL-700G to protect all the critical components in your generator. You can also add the SEL-2664 to the SEL-2664S to protect rotor and stator windings from ground faults. Combining the SEL-2664, SEL-2664S, and SEL-400G provides an advanced generator protection solution.

Noise-Free Optical Communication

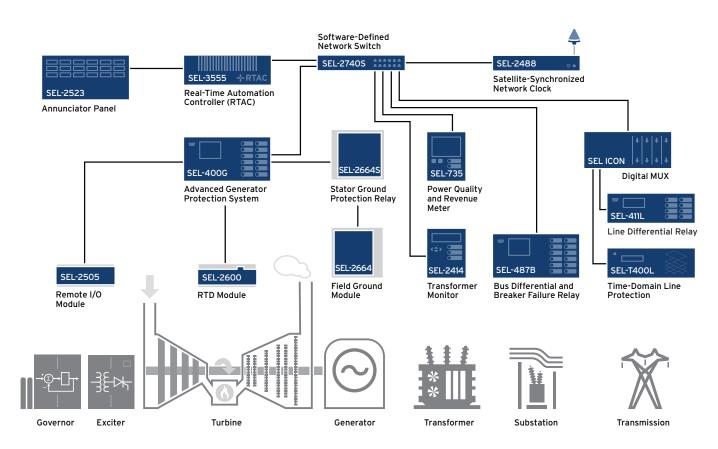
Avoid potentially hazardous voltages from a high-voltage dc field to the relay or relay panel by using digital fiber-optic communication of resistance values from the SEL-2664. Eliminate tedious calibrations and variations that are common when sending analog signals to the relay.

Easy Installation

The SEL-2664 is ready to connect to your generator field right out of the box. Simply turn on the 64F element, and set the port, alarm, and trip values in the SEL-400G, SEL-300G, SEL-700G, or SEL-2664S.


Rugged Design for Extreme Environments

Built to the same high standards as SEL protective relays, the SEL-2664 withstands vibration, electrical surges, fast transients, and extreme temperatures, meeting stringent industry standards. The printed circuit boards are conformally coated to provide an additional barrier to airborne contaminants, such as hydrogen sulfide, chlorine, salt, and moisture.



A complete generator protection solution for critical power system assets.

Overview



Specifications

General Specifications	
DC Voltage Input	Nominal operating voltage: 60–750 Vdc continuous
	Maximum rated voltage range: 48-825 Vdc continuous
	Rated insulation voltage: 825 Vdc
	1-minute thermal rating: 1,500 Vdc
	Continuous current rating: 0.5 A
Steady-State Accuracy	64F pickup to 200 kΩ
	$\pm 5\%$ ± 500 Ω for 48 ≤VF ≤825 Vdc $\pm 5\%$ ± 20 kΩ for 825 ≤VF ≤1,500 Vdc
	Metering up to 20 $M\Omega$
Power Supply	Nominal input voltage: 24-250 Vdc, 110-240 Vac
	Input voltage range: 18–300 Vdc, 85–264 Vac
	Power consumption: <5 W or 15 VA
Operating Temperature	-40° to +85°C (-40° to +185°F)

SEL SCHWEITZER ENGINEERING LABORATORIES

Making Electric Power Safer, More Reliable, and More Economical +1.509.332.1890 | info@selinc.com | selinc.com

